155N 2394-739X



# International Journal for Research in Science Engineering and Technology

# CERVICAL CANCER USING MULTIKERNAL SUPPORT VECTOR MACHINE

<sup>1</sup>S. Keerthi, <sup>2</sup>K. Palanisamy, MCA., M.Phil., <sup>1</sup>M.Phil Research Scholar, <sup>2</sup>Assistant Professor, <sup>1,2</sup>Department of Computer Science, <sup>1,2</sup>Salem Sowdeswari College, <sup>1,2</sup>Salem – 10.

### ABSTRACT

Cervical cancer is one of the deadliest cancers known and is additionally a key research territory in picture preparing. The fundamental issue with this cancer is that it can't be identified as it doesn't toss any manifestations until the last stages. This is ascribed to the cancer itself and furthermore to the absence of pathologists accessible to screen the cancer. Here we have proposed a novel way to deal with characterize the different malignancies in cervical pictures utilizing acoustic shadowing. For arrangement we have utilized MKSVM classifier that would help us to order the phases of the cancer and enable the pathologist to distinguish the cancer better. The proposed picture has been tried with an arrangement of pictures and has turned out to be proficient.

Keywords: [MKSVM, Medical Data Mining, DCA, DCM.]

### 1. INTRODUCTION

Cervical cancer is, possibly, a standout amongst the most preventable cancers. Dissimilar to numerous different cancers there is an effectively perceptible and regularly delayed premalignant stage. The occurrence and death rates for cervical cancer have leveled off amid the previous 40 years. With early recognition through Papanicolaou (Pap) test screening, cervical cancer can be averted. Minority populaces and people of low financial status, be that as it may, in any case have high rate and death rates. The overall event of the cancer cervix cases demonstrate that exclusive 20% of these cases happen in the created countries while 80% of the cases are found in the creating nations. The death rate of this cancer can be influenced by the change of prior conclusion and enhanced treatment in the normal history of the sickness, and late clinical research has distinguished that HPV is one of the primary triggers for cervical cancer. The examples found when mining cervical cancer screening data may bolster these perceptions, or propose extra triggers.

One of the rising issues in medical research is data mining. The far reaching utilization of PCs makes it simple to assemble and oversee a lot of data from a wide range of sources. An efficient framework can make accessible clinical, organic, hereditary data, and all other data gathered about patients. This data is regularly perplexing, implying that it contains numerous components related in non-clear ways or portrayed by express or verifiable connections and structures. Such combination

is progressively viewed as important with a specific end goal to create more precise conclusions. Cervical cancer stays one of the main sources of cancer-related passing among ladies universally. Despite the fact that the grimness and the mortality have been diminishing as of late, the horribleness rates of cervical cancer are the second driving sort in ladies and the death rates are the 6th of the best ten cancers in Taiwan. There are few examines on its connection between repetitive occasions and the mortality and occurrence rate. In fact, intermittent cervical cancer is a staggering sickness for those ladies sufficiently lamentable to endure such an event.Patients with repetitive malady or pelvic metastases have a poor forecast with a 1-year survival rate in the vicinity of 15 and 20% Cancer is a gathering of anomalous cells that are shaped from cells that develop persistently, not restricted, not facilitated with the encompassing tissue and does not work physiologically. The tissue is damaging and can spread to other body parts that by and large would be lethal if left unchecked. The development of cancer cells will make the tissue be enormous which is known as a tumor. Cancer cells spread through the veins and lymph vessels. Cancer has diverse attributes, those which can develop quickly or gradually. Cervical cancer is a typical kind of cancer that found in the cervix. Cervical cancer regularly has no indications in the beginning times, yet the normal side effects that happen are strange vaginal dying, which happens in the wake of engaging in sexual periods relations between after or menopause.

### **MEDICAL DATA MINING**

The data utilized as a part of this investigation was gathered inside the Irisoft's Patient Management and Audit System which holds data identified with a patient's referral and medical history, cervical examinations, pathology comes about, clinical administration and medicines. The procedures have been utilized at this task, for example. Association Rules Mining. Clustering, and Classification are the most widely recognized philosophies in data mining. In the wake of applying order and factual investigation to the different sorts of data which incorporate numerical, whole number, coherent, and all out properties in database. the most persuasive the characteristics depended on the frequencies that they show up. The data mining process was completed with the attention on these properties utilizing the different elements of Envisioner a data mining instrument from Neurosoft, for example, Relevance Analysis, Decision Tree, Classification, Clustering and Association Rules. The preparatory outcomes will be displayed in the meeting.

Data mining is a procedure that can be utilized to discover examples or patterns with measurable example acknowledgment and math that can anticipate examples of data that as of now exist to group new data. Besides, with the data mining for grouping of Pap spread test outcomes, can improve and abbreviate the working time of specialists as leader in giving a finding of cervical cancer. Research on characterization display for cervical cancer utilizing factual and data mining has been completed, for example, by strategies Multivariate Adaptive Regression Splines (MARS) and C5.0 utilizing the cervical dataset gave by the Chung Shan Medical University Hospital Tumor Registry with 12 indicator factors, for example, age, cell sort, tumor review, tumor measure, pT, pStage, surgical edge association, lymph hub metastases (LNM), the quantity of other RT portion, RT target outline, grouping of loco local treatment and fundamental treatment, and lympho-vascular space inclusion (LVSI). Normal the outcomes utilizing C5.0 order gets exactness of 96%, while the MARS by 86%. Unpleasant set hypothesis and Bayesian Network are utilized to confine the qualities from the dataset microarray for cervical cancer, Bagging Logistic Regression is

utilized to recognize the early discovery on cervical cancer at a healing facility in Surabaya utilizing the info auxiliary data in 2010, and thinks about the arrangement of cervical cancer utilizing Regression tree, C 4.5, Random Forest Tree, K-Means learning, and Classification and Regression Tree (CART) for anticipating cervical cancer.

Medical uses of data mining incorporate forecast of the viability of surgical strategies, medical tests and prescriptions, and revelation of connections among clinical and neurotic data. Over the recent couple most of vears. the computerized upheaval has given generally modest and accessible intends to gather and store a lot of patient data in databases containing rich medical data and made accessible through the Internet for Health benefits all around. Data mining systems connected on these databases find connections and examples that are useful in the movement and the concentrate administration of maladies. A few PC complete programs created to ideal administration of data for extraction of information or examples contained in the frameworks, incorporate Expert data Intelligence Artificial and Decision emotionally supportive networks. One such program approach has been data order with the objective of giving data, for example, if the patient is experiencing the disease or not accumulation from а case or of manifestations.

Especially, in the medical area high grouping exactness is alluring. In view of the hypothesis of Bayesian systems, Naïve Bayes is a basic yet reliably performing probabilistic model. Data order with guileless Bayes is the assignment of anticipating the class of an example from an arrangement of properties portraying that occurrence and accept that every one of the qualities are restrictively autonomous given the class. It has been demonstrated that guileless Bayesian classifier is greatly powerful by and by and hard to enhance. Much research work in data mining has gone into enhancing the prescient precision of factual classifiers by applying the systems of discretization and highlight determination.

## 2. PROPOSED SYSTEM MULTIKERNAL SUPPORT VECTOR MACHINE

For discovering the qualities related with Cervical Cancer, the MKSVM is proposed. Portions are utilized in Support Vector Machines (SVM) to delineate nonlinear model into a higher dimensional element space where the straight learning is received. Each portion has its points of interest and inconveniences. Ideally, the 'great' qualities of at least two parts ought to be consolidated. Through the usage for normal atomic weight in polyacrylonitrile gainful process, it exhibits the great execution of the proposed strategy contrasted with single kernel.Selection of important qualities for test arrangement (e.g., to separate between patients with and without cancer) is a typical errand in most quality articulation ponders. When confronting quality choice issues, biomedical specialists regularly indicate enthusiasm for one of the accompanying destinations:

- 1. To identify relevant genes for subsequent research; this involves obtaining a (probably large) set of genes that are related to the outcome of interest, and this set should include genes even if they perform similar functions and are highly correlated.
- 2. To identify small sets of genes that could be used for diagnostic purposes in clinical practice; this involves obtaining the smallest possible set of genes that can still achieve good predictive performance (thus, "redundant" genes should not be selected).

At that point will concentrate here on the second target. Most quality determination

### IJRSET NOVEMBER 2017 Volume 4, Issue 11

approaches class forecast issues in consolidate positioning qualities (e.g., utilizing a F-proportion or a Wilcoxon measurement) with a particular classifier (e.g., discriminant examination, closest neighbor). Choosing an ideal number of highlights to use for characterization is a undertaking, confounded albeit some preparatory rules, in light of recreation contemplates. As often as possible a selfassertive choice with regards to the quantity of qualities to hold is made (e.g., keep the 50 best positioned qualities and utilize them with a straight discriminant investigation. This approach, despite the fact that it can be suitable when the main goal is to characterize tests, isn't the most proper if the goal is to acquire the littler conceivable arrangements of qualities that will permit great prescient execution.

Another regular approach, with numerous variations, is to more than once apply a similar classifier over dynamically littler arrangements of qualities (where we reject qualities construct either in light of the positioning measurement or on the impact of the disposal of a quality on mistake rate) until the point that a palatable arrangement is accomplished (frequently the littlest blunder rate over all arrangements of qualities attempted). A potential issue of this second approach, if the end depends on unilabiate rankings, is that the positioning of a quality is figured in disconnection from every single other quality, or at most in blends of sets of qualities, and with no immediate connection to the order calculation that will later be utilized to get the class expectations. At long last, the issue of quality choice is for the most part viewed as significantly more risky in multi-class circumstances (where there are at least three classes to be separated), as confirmation by late papers here. Subsequently, grouping calculations that specifically give measures of variable significance (identified with the importance of the variable in the arrangement) are of awesome enthusiasm for quality choice, particularly if the order calculation itself presents includes that influence it to appropriate for the sorts of issues habitually looked with microarray data. Multikernal Support Vector Machine (MK-SVM)is one such calculation.

### Advantages

- Can handle a mixture of categorical and continuous predictors.
- Incorporates interactions among predictor variables.
- Can be used when there are many more variables than observations.
- Can be used both for two-class and multi-class problems of more than two classes.
- Has good predictive performance even when most predictive variables are noise, and therefore it does not require a pre-selection of genes.

### **3. EXPERIMENTAL RESULTS**

We exhibit test comes about by looking at our calculation, with the condition of-workmanship calculations. With a specific end goal to demonstrate that the examinations are sensible, we assess their exhibitions in view of three vital criteria: Accuracy, Precision, Recall and Survival Probability.

The regularly metric used to decide the execution of classifier is precision. Since the precision is unseemly when data is imbalanced. utilized another we measurements to think about the execution. The standard strategy for assessing classifier on imbalanced class is Receiver Operating Characteristic. It indicates SVM has consistent precision despite the fact that the data has been randomized 30 times. Arbitrary Forest Tree can characterize the outcome superior to different classifiers. Review measures how regularly a positive class occasion in the dataset was anticipated as a positive class example by the classifier. Accuracy measure how regularly an example

that was anticipated as positive that is really positive.

Here we compare proposed and existing algorithms are

1. DCA, 2. DCN, 3. Multi Kernel SVM Survival Probability:

In this section, we evaluate memory usage for each algorithm with the same datasets as the runtime tests. Our algorithm, it guarantees Survival Probabilityas good as that of the state-of-the-art algorithm. Moreover, our algorithm presents the most outstanding results in many cases.

No of	DCA	DCN	Multi
Web			Kernel
Doc's			SVM
100	0.682	0.73	0.80
200	0.693	0.74	0.82
300	0.71	0.76	0.83
400	0.73	0.78	0.85

 Table 1: Survival Probability Results

#### **Classification Accuracy (%):**

We can observe that our proposed outperforms the others in almost all of the cases. Our proposed linear structure to its trees instead of the previous tree form in order to minimize access times to search nodes. As a result, its advantages have a positive effect on reducing runtime in whole experiments. Especially as the minimum support threshold becomes lower, the difference of runtime between our algorithm and the others is bigger.

No of Web Documents	DCA	DCN	Multi Kernel SVM
100	69.5	73.6	83.6
200	69.9	75.6	85.6
300	69.5	77.6	87.6
400	70.8	78.6	89.1

 Table 2: Classification AccuracyResults

### **Precision** (%):

Proposed algorithm shows the best Precision while the others have relatively poor performance, which indicates that our scheme can store these increasing attributes more efficiently than the other structures of the competitor algorithms. Through the above experimental results, we know that the proposed algorithm, outperforms the others with respect to increasing transactions and items in terms of scalability as well as runtime and memory usage for the real datasets.

No of Web Documents	DCA	DCN	Multi Kernel SVM
100	71.7	74.7	86.7
200	72.8	76.1	88.6
300	73.1	77.7	89.8
400	74.2	79.1	90.0

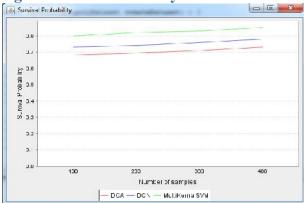
 Table 3: Precision Results

#### **Recall (%):**

Through the above experimental results, we know that the proposed algorithm, outperforms the others with respect to increasing transactions and items in terms of scalability as well as runtime and memory usage for the real datasets.

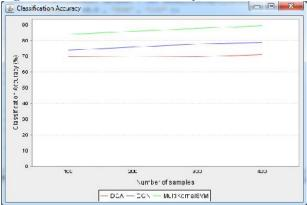
No of Web Documents	DCA	DCN	Multi Kernel SVM
100	76.0	80.6	90.0
200	77.4	81.4	90.4
300	79.1	82.5	91.9
400	79.5	83.8	92.5

 Table 4: Recall Results

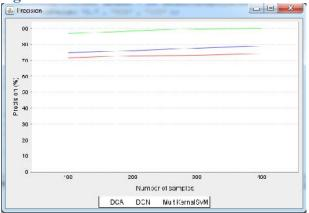


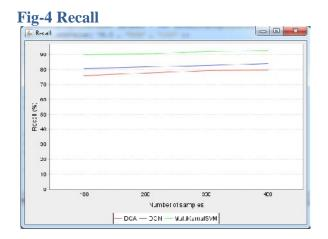
#### **Fig-1 Survival Probability**











Our trial comes about demonstrated that SVM exceptional execution regarding exactness, accuracy, review, memory use, and versatility. We could likewise watch that our calculation beat the past calculations particularly in the runtime tests because of the diminished pointer gets to. The methods and techniques portrayed in this paper can be connected to general continuous cancer mining as well as an assortment of data mining fields, for example, shut/maximal example mining and chart mining.

### 4. CONCLUSION

Our exploratory outcomes demonstrated that SVM remarkable execution as far as exactness, accuracy, review, memory use, and adaptability. We could likewise watch that our calculation beat the past calculations particularly in the runtime analyzes because of the lessened pointer gets to. The procedures and techniques depicted in this paper can be connected to general incessant cancer mining as well as an assortment of data mining fields, for example, shut/maximal example mining and chart mining.

### **5. REFERENCES:**

 World Health Organization, World Cancer Report 2014. pp. Chapter 5.12, 2014.
 (2014, Feb.). World Health Organization. Fact sheet No. 297:Cancer.

### IJRSET NOVEMBER 2017 Volume 4, Issue 11

[3] A. Gadducci, C. Barsotti, S. Cosio, L. Domenici, and A. G.Riccardo, "Smoking habit, immune suppression, oral contraceptive use, and hormone replacement therapy use and cervical carcinogenesis: A review of the literature,"GynecologicalEndocrinol., vol. 27, no, 8, pp. 597–604, 2011.

[4] C. Stuart and M. Ash,Gynaecology by Ten Teachers (18 ed.). London, U.K.: Hodder Education, 2006.

[5] C. M. Croce, "Oncogenes and cancer," N. Engl. J. Med., vol. 358, no. 5, pp. 502–11, 2008.

[6] A. G. Knudson, "Two genetic hits (more or less) to cancer,"NatureRev. Cancer, vol. 1, no. 2, pp. 157–62, 2001.

[7] D. S. Huang and H. J. Yu, "Normalized feature vectors: A novel alignment-free sequence comparison method based onthe numbers of adjacent amino acids," IEEE/ACM Trans. Comput. Biol. Bioinformat., vol. 10, no. 2, pp. 457–467, Mar./Apr. 2013.

[8] S. L. Wang, Y. Zhu, W. Jia, and D. S. Huang, "Robust classification method of tumor subtype by using correlation filters,"IEEE/ACM Trans. Comput. Biol. Bioinformat., vol. 9, no. 2, pp. 580–591, Mar./Apr. 2012.

[9] C. H. Zheng, L. Zhang, V. T. Y. Ng, S. C. K. Shiu, and D. S. Huang, "Molecular pattern discovery based on penalized matrix decomposition,"IEEE/ACM Trans. Comput. Biol. Bioinformat., vol. 8, no. 6, pp. 1592–1603, Nov./Dec. 2011.

[10] C. H. Zheng, L. Zhang, V. T. Y. Ng, S. C. K. Shiu, and D. S. Huang, "Metasamplebased sparse representation for tumor classification,"IEEE/ACM Trans. Comput. Biol. Bioinformat., vol. 8, no. 5, pp. 1273– 1282, Sep./Oct. 2011.

[11] C. H. Zheng, D. S. Huang, L. Zhang, and X. Z. Kong, "Tumor clustering using non-negative matrix factorization with gene selection,"IEEE Trans. Inf. Technol. Biomed., vol. 13, no. 4, pp 599–607, Jul. 2009.

[12] D. S. Huang and C. H. Zheng, "Independent component analysis based penalized discriminant method for tumor classification using gene expression data," Bioinformatics, vol. 22, no. 15, pp. 1855– 1862, 2006.

[13] S. Ramaswamy et al., "Multiclass cancer diagnosis using tumor

gene expression signatures,"Proc. Nat. Acad. Sci. USA, vol. 98, pp. 15149–15154, 2001.

[14] D. R. Rhodes et al., "Large-scale metaanalysis of cancer microarray data identifies common transcriptional profiles of neoplastic transformation and progression," Proc. Nat. Acad. Sci. USA, vol. 101, pp. 9309–9314, 2004.

[15] E. Segal et al., "A module map showing conditional activity of expression modules in cancer,"Nat. Genet., vol. 36, pp. 1090–1098, 2004